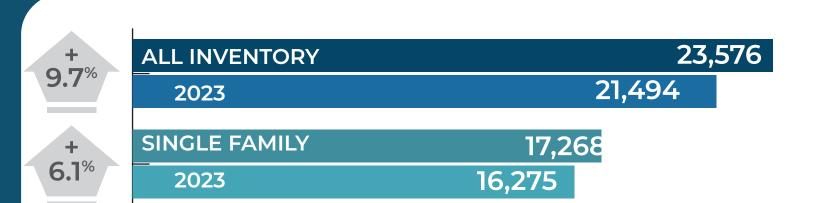
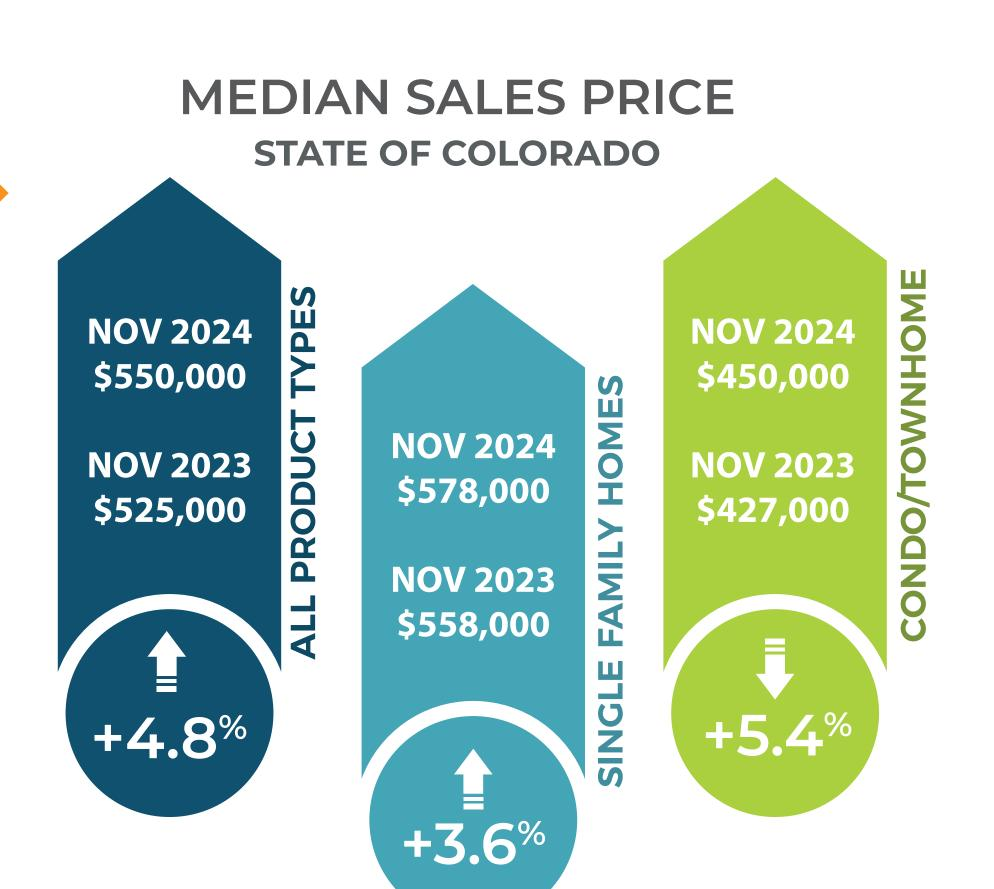


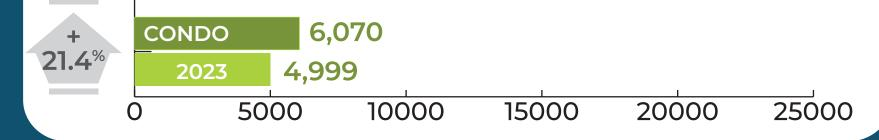
### For more data, visit ColoradoREALTORS.com

# REAL ESTATE SNAPSHOT

#### INVENTORY OF ACTIVE LISTINGS







### SOLD LISTINGS

+	ALL SOLD LISTINGS							
13.0%	2023		5,728					
+ 17.8%	SINGLE FAMILY			5,047				
	2023		4,	284				
_	CONDO	1,376						
1.1%	2023	1,392						
	0 1000	2000	3000	4000	5000	6000	7000	8000

#### HISTORICAL MEDIAN SALES PRICE



## STATEWIDE DATA ALL PRODUCT TYPES



0

7()74

Percent changes calculated using year-over-year comparisons. All data from the multiple listing services in the state of Colorado. Powered by ShowingTime.